



As of March 31, 2014

MNT / MNT.U

www.reserves.mint.ca

ETR Snapshot

•	
Issue date	November 29, 2011
Exchange	TSX
Ticker Symbols	MNT/ MNT.U
CUSIP	779921105
Service fee	35 bps (0.35%)
RRSP Eligible	Yes
ETRs outstanding	33,117,726
Total Ounces of Gold	358,050
Per ETR Entitlement to Gold	0.01081142 oz
NAV MNT ¹	\$15.44
ETR Price MNT	\$15.26
Volume ²	81,000

- Custodianship by the Royal Canadian Mint
- Eligible for all registered plan accounts in Canada
- Low service fee of 35 bps (0.35%)
- Monthly gold and cash redemption rights
- Listed in both CAD and USD on the TSX



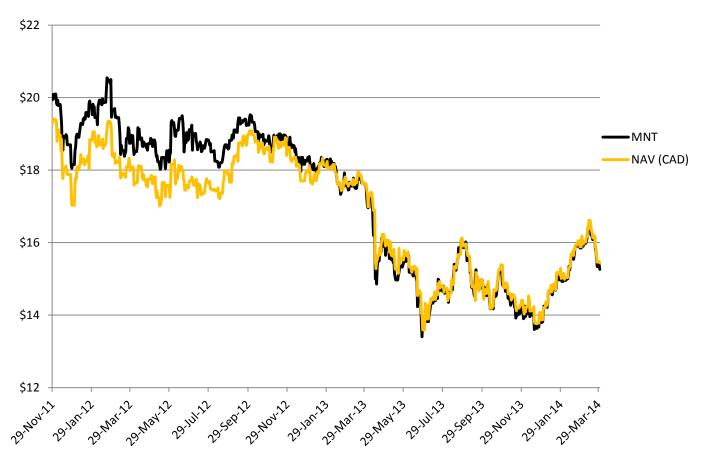
The Program provides an exchange-traded investment vehicle that tracks the price of gold less a service fee of 0.35% per annum, this fee has never varied.

ETR holders have been entitled to redeem their ETRs for gold or cash on a monthly basis as of February 15, 2012.

Performance

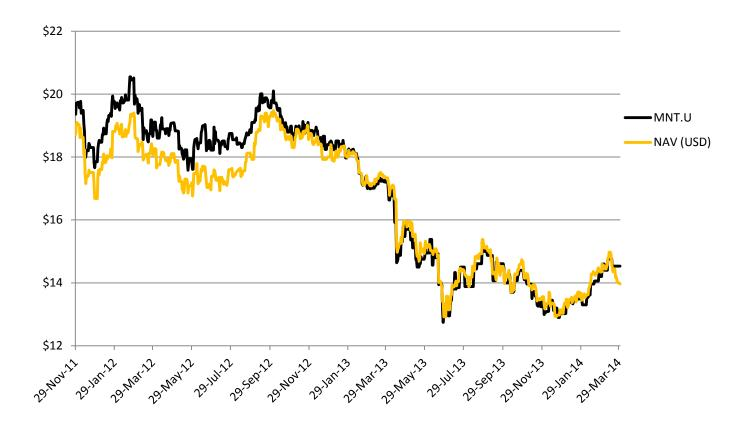
Percentage				
Gain/(Loss) ³	1 Mo	YTD	6 Mo	RSL^4
MNT.U	(2.5)	5.7	(4.2)	(28.3)
Gold in USD	(2.6)	7.5	(2.6)	(24.8)
MNT	(3.7)	10.5	3.2	(23.7)
Gold in CAD	(2.8)	11.7	4.5	(19.3)

MNT vs. Net Asset Value (CAD)





MNT.U vs. Net Asset Value (USD)

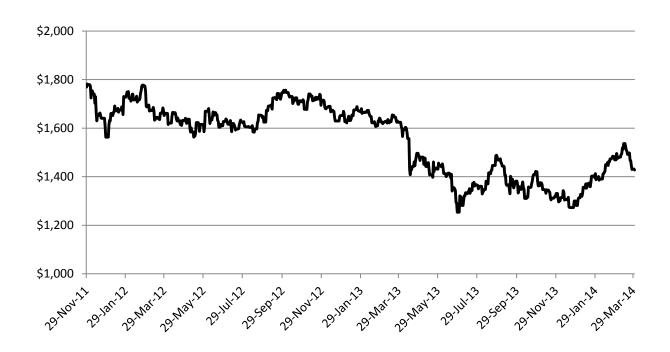


Gold London Fix PM (USD)

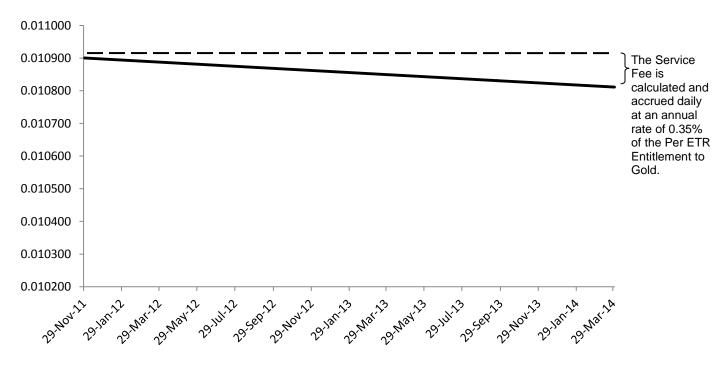




Gold London Fix PM (CAD)



Per ETR Entitlement to Gold (oz)





Recent Events

- Vancouver Resource Investment Conference, Jan 19-20, 2014
- Canadian Family Office & Private Wealth Management Forum, Intercontinental Hotel, Toronto, January 21-22, 2014
- Exchange Traded Forum, Hyatt Regency, Toronto, March 31, 2014
- The ETF Conference, presented by the Canadian Exchange Traded Funds Association, Mississauga Convention Centre, May 8, 2014

Upcoming Events

- Niagara Institutional Dialogue, Queen's Landing, Niagara-on-the-Lake, Ontario, June 9-11, 2014
- Exchange Traded Forum, The Fairmont Waterfront, Vancouver, June 17, 2014



320 Sussex Drive Ottawa, ON K1A 0G8 Toll Free: 1-866-677-1477

Website: http://www.reserves.mint.ca

Important additional details about the ETRs are available on the Canadian Gold Reserves website at http://www.reserves.mint.ca. This communication is provided for information purposes only. Nothing in this communication constitutes an offer to sell or solicitation to purchase ETRs in any jurisdiction. This communication is not intended to constitute investment, financial, legal, tax or accounting advice and you should not rely on the information in this communication for such advice. ETR holders have no recourse to the Mint or the Government of Canada for any loss on their investment; prospective investors should consider carefully the factors set out in the Information Statement dated September 17, 2013 (the Information Statement) under "Risk Factors" before deciding to purchase ETRs. The information contained in this communication is current as of the date set out herein and the Information Statement is current as of the date set out therein.

- 1. Net asset value (NAV) based on March 31, 2014 gold London PM Fix and Bank of Canada closing rate.
- 2. Consolidated average daily volume for MNT and MNT.U since initial public offering (IPO) on November 29, 2011.
- 3. Returns based on Gold London Fix, Bank of Canada closing rate and last traded price. MNT.U returns calculated using the mid-point between the TSX bid and ask at market close on December 31, 2013 and March 31, 2014, as no trades occurred on those dates.
- 4. Return since launch (IPO on November 29, 2011).

