



As of June 30, 2016

MNT / MNT.U

www.reserves.mint.ca

ETR Snapshot

•	
Issue date	November 29, 2011
Exchange	TSX
Ticker Symbols	MNT/ MNT.U
CUSIP	779921105
Service fee	35 bps (0.35%)
RRSP Eligible	Yes
ETRs outstanding	28,856,126
Total Ounces of Gold	309,526
Per ETR Entitlement to Gold	0.01072654 oz
NAV MNT ¹	\$18.30
ETR Price MNT	\$18.17
Volume ²	67,200

- Custodianship by the Royal Canadian Mint
- Eligible for all registered plan accounts in Canada
- Low service fee of 35 bps (0.35%)
- Monthly gold and cash redemption rights
- Listed in both CAD and USD on the TSX



The Program provides an exchange-traded investment vehicle that tracks the price of gold less a service fee of 0.35% per annum, this fee has never varied.

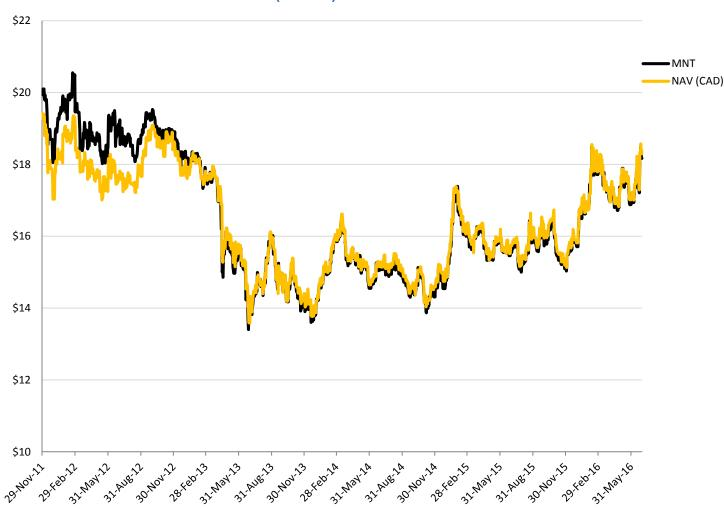
ETR holders have been entitled to redeem their ETRs for gold or cash on a monthly basis as of February 15, 2012.

Performance

Percentage

Gain/(Loss) ³	1 Mo	3 Мо	6 Mo	1 Yr	RSL^4
MNT	6.5	6.8	15.7	16.7	(9.1)
MNT.U	8.1	7.2	24.6	12.6	(27)

MNT vs. Net Asset Value (CAD)

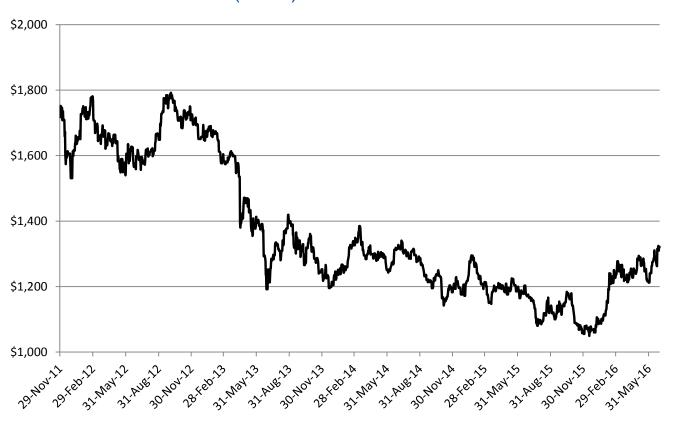




MNT.U vs. Net Asset Value (USD)



Gold London Fix PM (USD)

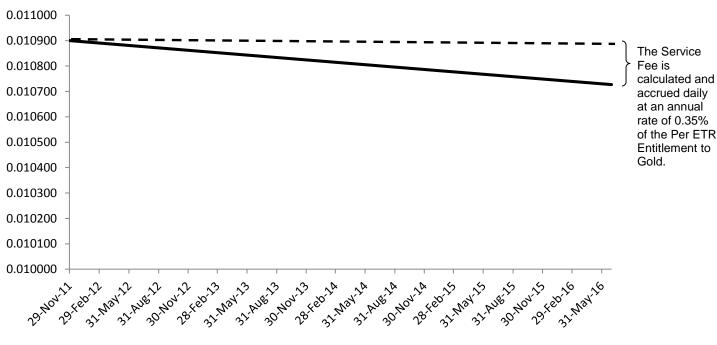




Gold London Fix PM (CAD)



Per ETR Entitlement to Gold (oz)





Recent Events

 The ETF Conference, presented by the Canadian Exchange Traded Funds Association, Mississauga Convention Centre, May 5, 2016

Upcoming Events

- MoneyShow Toronto, Metro Toronto Convention Centre, Toronto, September 16-17, 2016
- GCFF Toronto Conference, Sheraton Parkway Toronto, Richmond Hill, September 17, 2016
- Portfolio Management Association of Canada Conference, Toronto, ON, November 15, 2016



320 Sussex Drive Ottawa, ON K1A 0G8 Toll Free: 1-866-677-1477 Website: www.reserves.mint.ca

Important additional details about the ETRs are available on the Canadian Gold Reserves website at www.reserves.mint.ca. This communication is provided for information purposes only. Nothing in this communication constitutes an offer to sell or solicitation to purchase ETRs in any jurisdiction. This communication is not intended to constitute investment, financial, legal, tax or accounting advice and you should not rely on the information in this communication for such advice. ETR holders have no recourse to the Mint or the Government of Canada for any loss on their investment; prospective investors should consider carefully the factors set out in the Information Statement dated September 17, 2013 (the Information Statement) under "Risk Factors" before deciding to purchase ETRs. The information contained in this communication is current as of the date set out herein and the Information Statement is current as of the date set out therein.

- 1. Net asset value (NAV) based on June 30, 2016 gold London PM Fix and Bank of Canada closing rate.
- 2. Consolidated average daily volume for MNT and MNT.U from January 1, 2016 to June 30, 2016.
- Returns based on TSX last traded price. MNT.U returns calculated using the mid-point between the TSX bid and ask
 prior to market close on June 30, 2016, March 31, 2016, December 31, 2015 and June 30, 2015 as no trades
 occurred on those dates.
- 4. Return since launch (IPO on November 29, 2011).

