



As of September 30, 2017

# MNT / MNT.U

## www.reserves.mint.ca

## **ETR Snapshot**

•	
Issue date	November 29, 2011
Exchange	TSX
Ticker Symbols	MNT/ MNT.U
CUSIP	779921105
Service fee	35 bps (0.35%)
RRSP Eligible	Yes
ETRs outstanding	27,221,576
Total Ounces of Gold	290,717
Per ETR Entitlement to Gold	0.01067964 oz
NAV MNT <sup>1</sup>	\$17.10
ETR Price MNT	\$16.90
Volume <sup>2</sup>	31,200

- Custodianship by the Royal Canadian Mint
- Eligible for all registered plan accounts in Canada
- Low service fee of 35 bps (0.35%)
- Monthly gold and cash redemption rights
- Listed in both CAD and USD on the TSX



The Program provides an exchange-traded investment vehicle that tracks the price of gold less a service fee of 0.35% per annum, this fee has never varied.

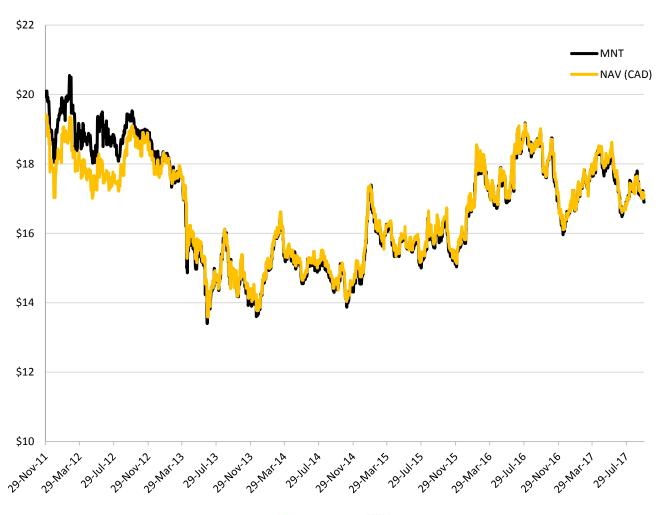
ETR holders are entitled to redeem their ETRs for gold or cash on a monthly basis.

#### Performance

P	rce	nta	aρ

Gain/(Loss) <sup>3</sup>	1 Mo	3 Mo	6 Mo	1 Yr	$RSL^4$
MNT	(4.5)	(1.7)	(4.2)	(8.6)	(15.5)
MNT.U	(5.9)	2.5	2.1	(3.7)	(29.6)

## MNT vs. Net Asset Value (CAD)

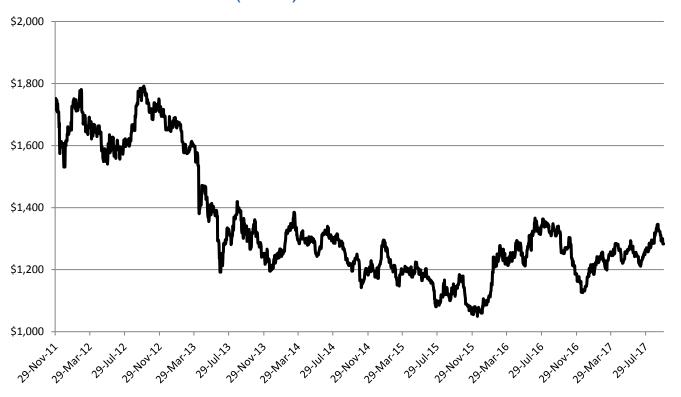




## MNT.U vs. Net Asset Value (USD)

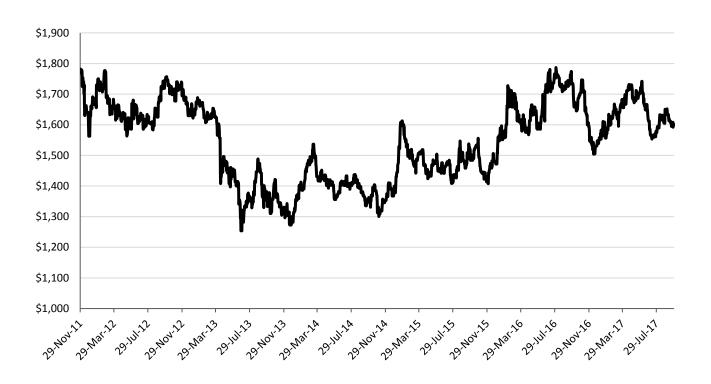


## Gold London Fix PM (USD)

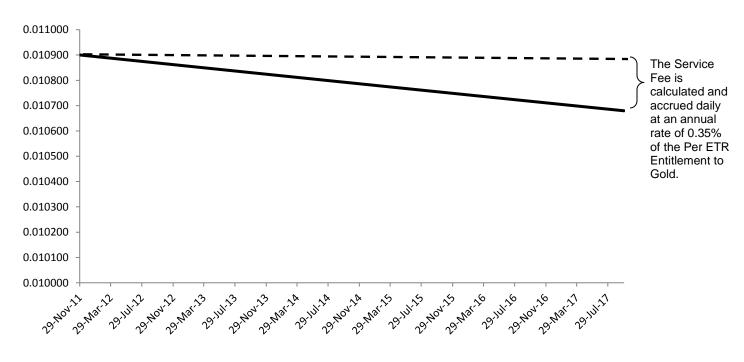




## Gold London Fix PM (CAD)



## Per ETR Entitlement to Gold (oz)





#### **Recent Events**

- WAIS Canada 2017, Scotiabank Convention Centre, Niagara Falls, ON, September 13-15, 2017
- Portfolio Management Association of Canada Conference, Fairmont Royal York, Toronto, ON, November 8, 2017

### **Upcoming Events**

 Vancouver Resource Investment Conference, Vancouver Convention Centre West, Vancouver, BC, January 21-22, 2018



320 Sussex Drive Ottawa, ON K1A 0G8 Toll Free: 1-866-677-1477 Website: reserves.mint.ca

Important additional details about the ETRs are available on the Canadian Gold Reserves website at reserves.mint.ca. This communication is provided for information purposes only. Nothing in this communication constitutes an offer to sell or solicitation to purchase ETRs in any jurisdiction. This communication is not intended to constitute investment, financial, legal, tax or accounting advice and you should not rely on the information in this communication for such advice. ETR holders have no recourse to the Mint or the Government of Canada for any loss on their investment; prospective investors should consider carefully the factors set out in the Information Statement dated September 17, 2013 (the Information Statement) under "Risk Factors" before deciding to purchase ETRs. The information contained in this communication is current as of the date set out herein and the Information Statement is current as of the date set out therein.

- 1. Net asset value (NAV) is based on the September 29, 2017 London PM gold fix and the Bank of Canada daily average exchange rate.
- 2. Consolidated average daily volume for MNT and MNT.U from July 1, 2017 to September 30, 2017.
- 3. Returns are based on TSX last traded price. MNT.U returns calculated using the mid-point between the TSX bid and ask prior to market close on September 29, 2017, August 31, 2017, June 30, 2017, March 31, 2017 and September 30 2016 as no trades occurred on those dates.
- 4. Return since launch (IPO on November 29, 2011).

