



As of June 30, 2019

# MNT / MNT.U

#### www.reserves.mint.ca

### **ETR Snapshot**

•	
Issue date	November 29, 2011
Exchange	TSX
Ticker Symbols	MNT/ MNT.U
CUSIP	779921105
Service fee	35 bps (0.35%)
RRSP Eligible	Yes
ETRs outstanding	24,909,326
Total Ounces of Gold	264,400
Per ETR Entitlement to Gold	0.01061450 oz
NAV MNT <sup>1</sup>	\$19.57
ETR Price MNT	\$19.59
Volume <sup>2</sup>	37,700

- Custodianship by the Royal Canadian Mint
- Eligible for all registered plan accounts in Canada
- Low service fee of 35 bps (0.35%)
- Monthly gold and cash redemption rights
- Listed in both CAD and USD on the TSX



The Program provides an exchange-traded investment vehicle that tracks the price of gold less a service fee of 0.35% per annum, this fee has never varied.

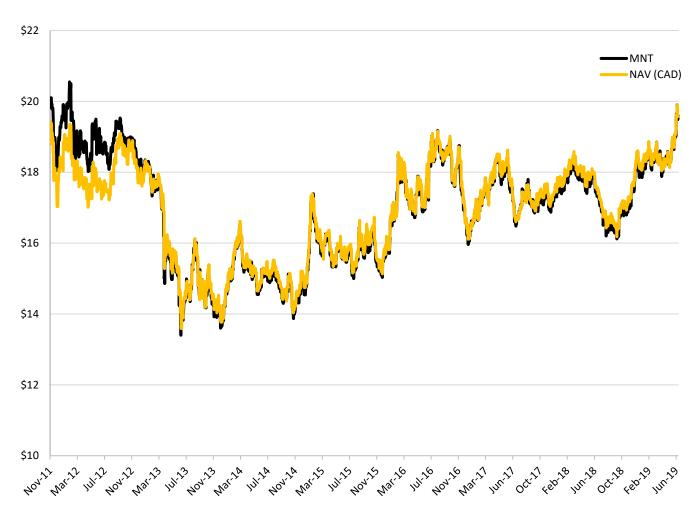
ETR holders are entitled to redeem their ETRs for gold or cash on a monthly basis.

#### **Performance**

P	er	cei	nta	ae
	v	$\mathcal{C}$	πu	чv

Gain/(Loss) <sup>3</sup>	1 Mo	3 Mo	6 Mo	1 Yr	RSL⁴
MNT	4.9	6.4	6.4	12.3	(2.1)
MNT.U	7.7	8.3	10.2	12.4	(22.6)

#### MNT vs. Net Asset Value (CAD)

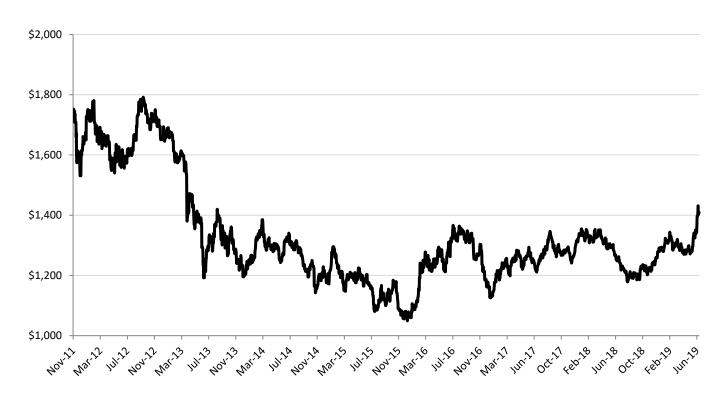




#### MNT.U vs. Net Asset Value (USD)



## Gold London Fix PM (USD)

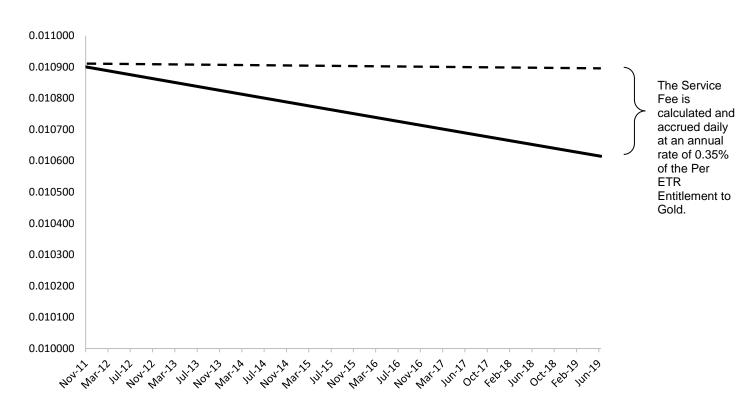




#### Gold London Fix PM (CAD)



# Per ETR Entitlement to Gold (oz)





#### **Recent Events**

- Canadian Institute of Financial Planners National Conference, The Westin Bayshore Hotel, Vancouver, BC, June 2-5, 2019
- Exchange Traded Forum, Marriott Pinnacle Hotel, Vancouver, BC, June 6, 2019



320 Sussex Drive Ottawa, ON K1A 0G8

Toll Free: 1-866-677-1477 Website: reserves.mint.ca

Important additional details about the ETRs are available on the Canadian Gold Reserves website at reserves.mint.ca. This communication is provided for information purposes only. Nothing in this communication constitutes an offer to sell or solicitation to purchase ETRs in any jurisdiction. This communication is not intended to constitute investment, financial, legal, tax or accounting advice and you should not rely on the information in this communication for such advice. ETR holders have no recourse to the Mint or the Government of Canada for any loss on their investment; prospective investors should consider carefully the factors set out in the Information Statement dated September 17, 2013 (the Information Statement) under "Risk Factors" before deciding to purchase ETRs. The information contained in this communication is current as of the date set out herein and the Information Statement is current as of the date set out therein.

- 1. Net asset value (NAV) is based on the June 28, 2019 gold spot price made available by Thomson Reuters at 4:00 p.m. (Toronto time, "TSX Closing Time") and the Bank of Canada daily average exchange rate.
- 2. Consolidated average daily volume for MNT and MNT.U from January 1, 2019 to June 30, 2019.
- 3. Returns are based on TSX last traded price. MNT.U returns calculated using the mid-point between the TSX bid and ask prior to market close on June 28, 2019 and May 31, 2019 as no trades occurred on those dates.
- 4. Return since launch (Initial Public Offering on November 29, 2011).

