



As of December 31, 2021

# MNT / MNT.U www.reserves.mint.ca

## **ETR Snapshot**

Issue date	November 29, 2011
Exchange	TSX
Ticker symbols	MNT/ MNT.U
CUSIP	779921105
Service fee	35 bps (0.35%)
RRSP eligible	Yes
ETRs outstanding	18,843,466
Total ounces of gold	198,267
Per ETR entitlement to gold	0.0105218 oz
NAV MNT <sup>1</sup>	\$24.39
ETR price MNT	\$23.58
Volume <sup>2</sup>	43,000

- Custodianship of metals by the Royal Canadian Mint
- Eligible for all registered plan accounts in Canada
- Low service fee of 35 basis points (0.35%)
- Monthly gold and cash redemption rights
- Listed in both CAD and USD on the TSX



The Program provides an exchange-traded investment vehicle designed to track the price of gold, less a service fee of 0.35% per annum; this fee has yet to vary.

The ETRs may trade in the market at a premium or discount to the net asset value ("NAV") per ETR.\* Accordingly, the market value of the ETRs may, at any time, be greater or less than the realizable value of the gold bullion evidenced by the ETRs. Between November 29, 2011 and December 31, 2021 gold ETRs have traded on the TSX at a premium to daily NAV ranging from -5.4% to 19.7%. The average premium to daily NAV between January 1, 2021 and December 31, 2021 was -1.4%. There can be no assurance that the ETRs will trade at a price equal to the NAV per ETR.

There is no statutory limit on the number of ETRs the Mint is authorized to issue; however, the Mint has, consistent with its current Corporate Plan, currently limited the maximum number of ETRs that can be outstanding at any one time under the Program to 37,585,234 ETRs, of which 18,843,466 ETRs are currently issued and outstanding, therefore any change to the Program size needs to be reflected in the Mint's Corporate Plan which requires the approval of the Minister of Finance in accordance with the Financial Administration Act (Canada).

ETR holders are entitled to redeem their ETRs for gold or cash on a monthly basis.

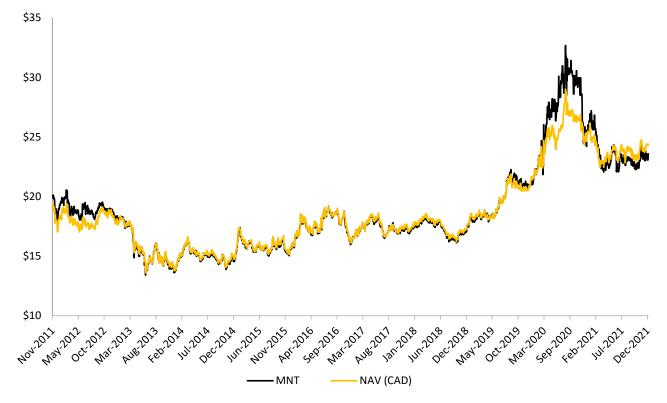
\*Between November 29, 2011 and October 10, 2017, the Mint used the daily London PM fix gold price provided by the London Bullion Market Association and the Bank of Canada USD/CDN exchange rate to compute the daily NAV per ETR. Since October 11, 2017 the daily NAV is calculated using the spot gold price made available by Refinitiv and the Bank of Canada USD/CDN exchange rate. The premium is calculated based on the CDN dollar trading price of the ETRs.

## Performance

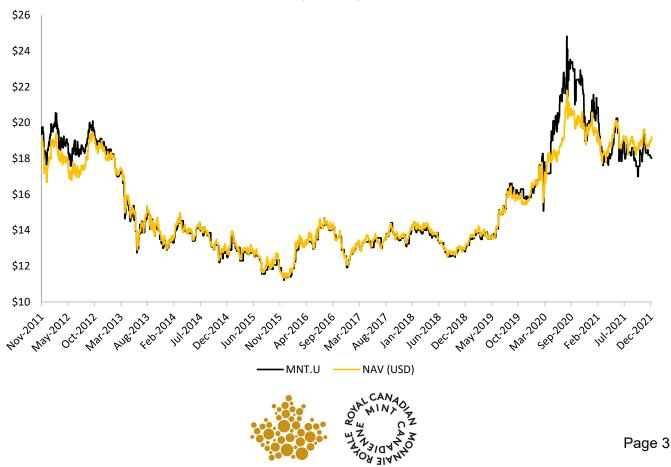
Percentage					
Gain/(Loss) <sup>3</sup>	1 Mo	3 Mo	6 Mo	1 Yr	RSL⁴
MNT	(0.1)	4.6	6.7	(10.5)	17.9
MNT.U	0.8	3.8	4.3	(10.4)	(3.5)



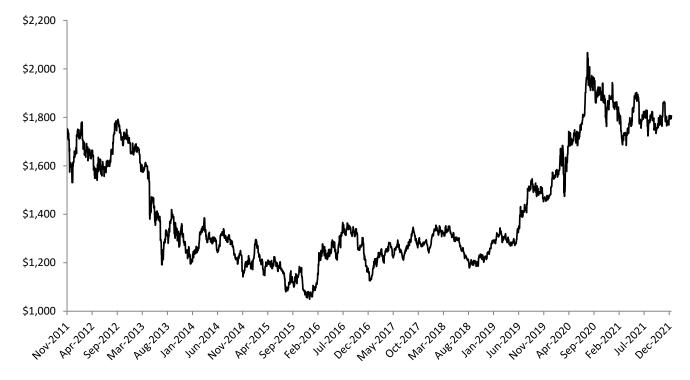
#### MNT vs. Net Asset Value (CAD)



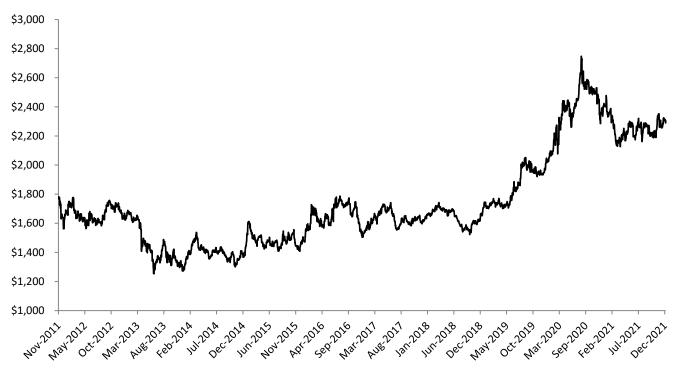
#### MNT.U vs. Net Asset Value (USD)



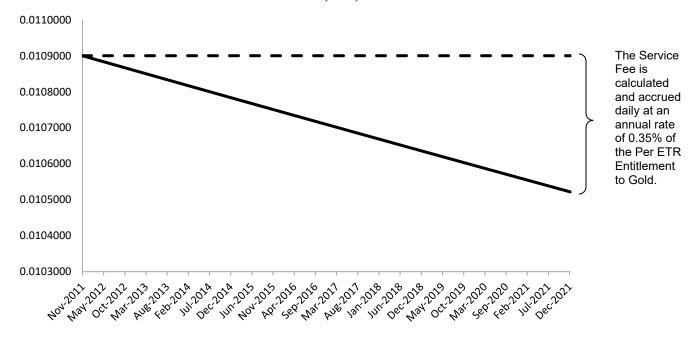
## Gold London Fix PM (USD)



## Gold London Fix PM (CAD)







## Per ETR Entitlement to Gold (oz)



320 Sussex Drive Ottawa, ON K1A 0G8 Toll Free: 1-866-677-1477 Website: reserves.mint.ca

Important additional details about the ETRs are available on the Canadian Gold Reserves website at reserves.mint.ca. This communication is provided for information purposes only. Nothing in this communication constitutes an offer to sell or solicitation to purchase ETRs in any jurisdiction. This communication is not intended to constitute investment, financial, legal, tax or accounting advice and you should not rely on the information in this communication for such advice. ETR holders have no recourse to the Mint or the Government of Canada for any loss on their investment; prospective investors should consider carefully the factors set out in the Information Statement dated September 17, 2013 (the Information Statement) under "Risk Factors" before deciding to purchase ETRs. The information contained in this communication is current as of the date set out therein and the Information Statement is current as of the date set out therein.

- 1. Net asset value (NAV) is based on the closing gold spot price made available by Refinitiv on December 31, 2021 and the Bank of Canada daily average exchange rate.
- 2. Consolidated average daily volume for MNT and MNT.U from January 1, 2021 to December 31, 2021.
- 3. Returns are based on TSX last traded price. MNT.U returns calculated using the mid-point between the TSX bid and ask prior to market close on December 31, 2021, November 30, 2021, September 30, 2021, June 30, 2021 and December 31, 2020 as no trades occurred on those dates.
- 4. Return since launch (Initial Public Offering on November 29, 2011).

